TAMPA BAY ECONOMIC DEVELOPMENT COUNCIL

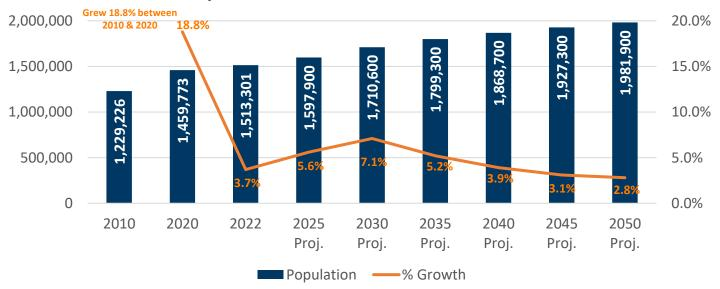
2023 Hillsborough County Market Overview



Hillsborough County is Growing

- Hillsborough County is the largest county in the Tampa MSA.
- 3rd largest county in the state of Florida.
- 25th largest county in the nation.
- In 2023, Hillsborough County's population was over 1.5 million and is projected to grow to nearly 2 million by the year 2050.
- Between 2022 and 2050 Hillsborough's population is projected to add nearly 470,000 more people for a growth of 31%.

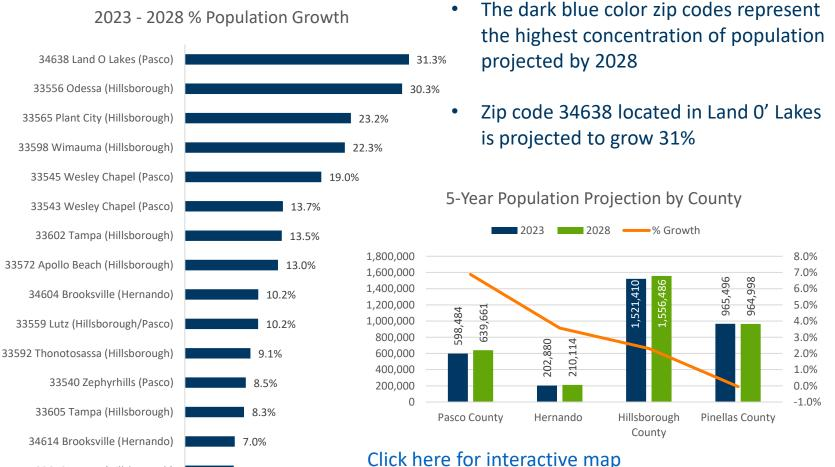
Hillsborough County Population Projections Projected to increase 31% between 2022-2050

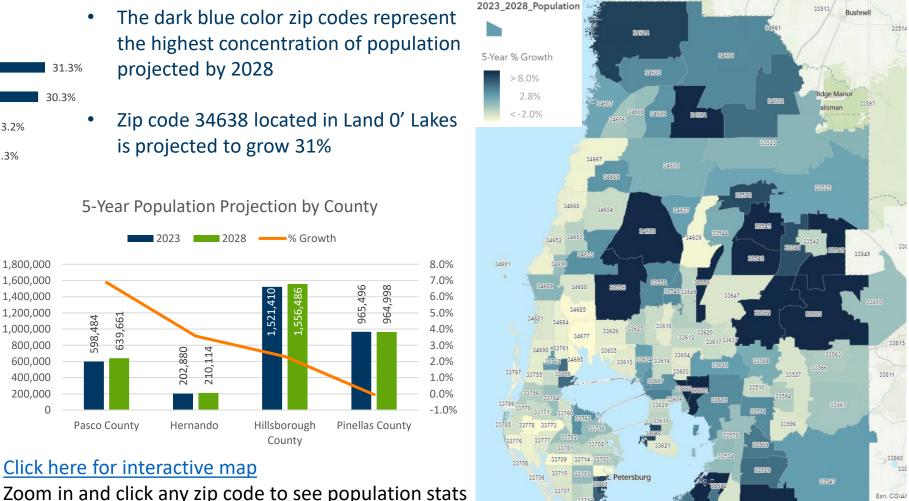






5-Year Projected Population Growth By Tampa **MSA Zip Codes**

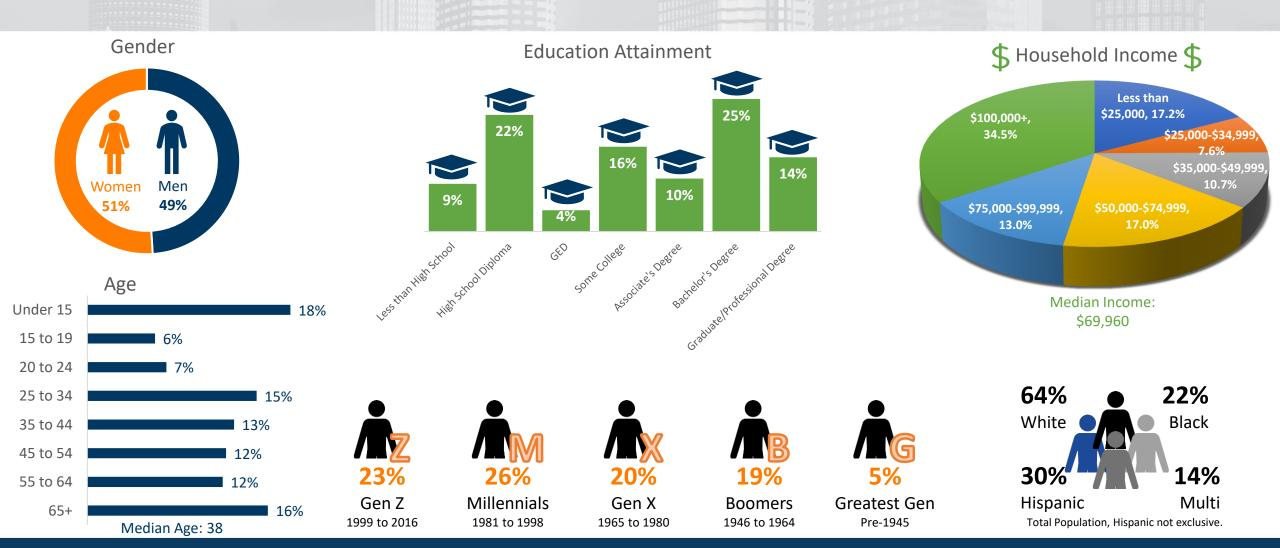




Esri, CGIAF

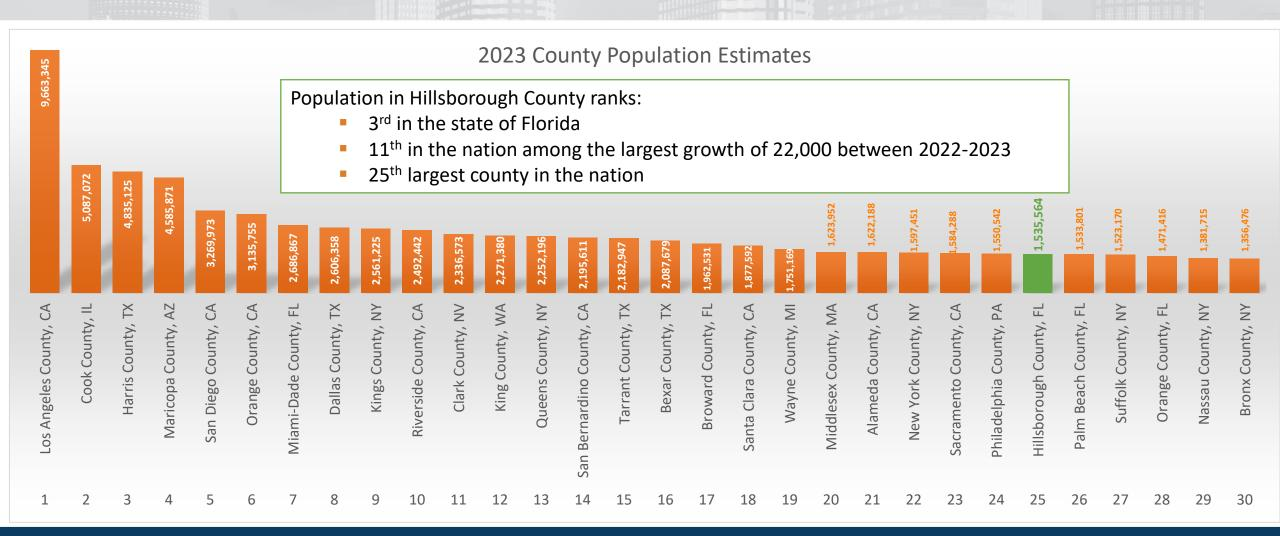
33616 Tampa (Hillsborough)

Hillsborough County Demographics



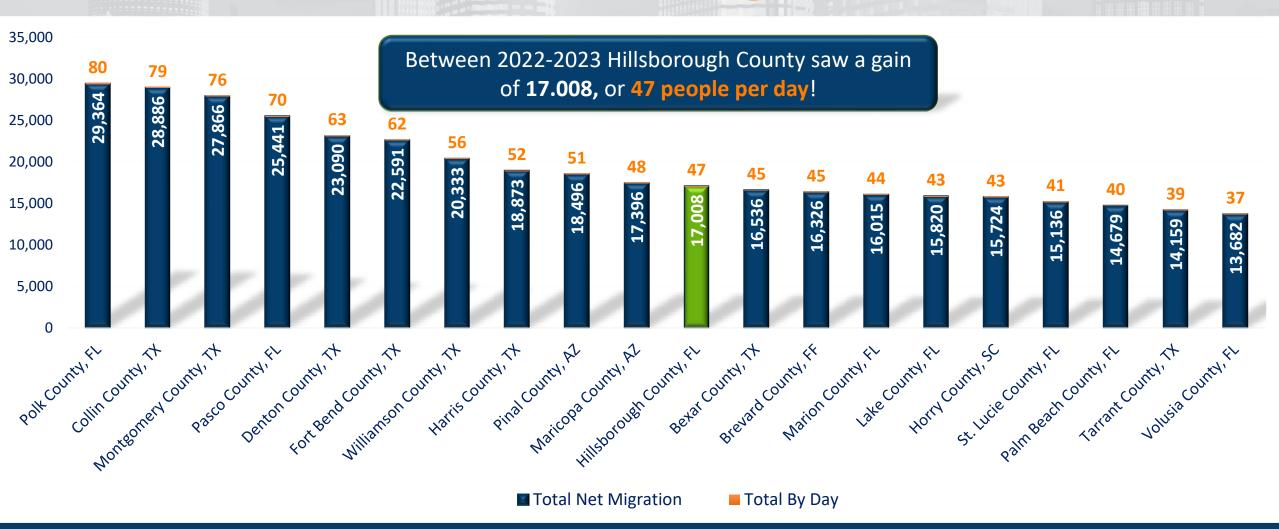


Population of Top 30 Counties in the Nation





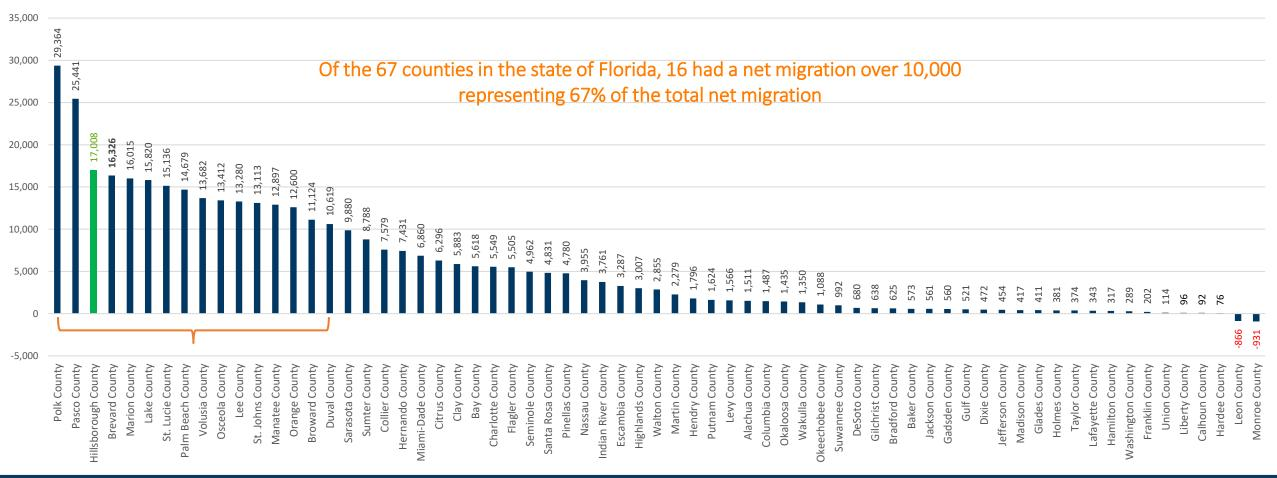
Hillsborough County Ranks 11th in the Nation in Total Net Migration





Between July 2022-July 2023 the State of Florida Had the Largest Net Migration of 372,870. Here are the Counties that Experienced this Growth

July 2022- July 2023 Total Net Migration within Florida Counties

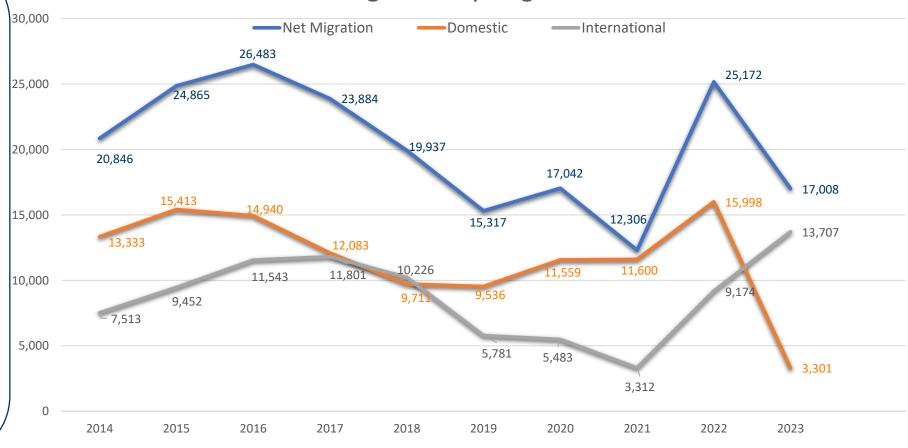




Hillsborough County 10-Year Migration Trend

- Net migration peaked in 2016 to 26,483 due to the increase in international migration. Then dropped to 12,300 in 2021. By 2022, net migration saw the second largest increase since 2016.
- In 2015 domestic migration saw a gain in movers of 15,413 then slowly declined. By 2022 it spiked to nearly 16,000 and dropped to its lowest in 2023 at 3,301.
- International migration rose in 2017 with 11,800 people moving in from abroad. The following year international migration exceeded domestic migration at 10,226 versus domestic 9,711 only to experience a loss of -6,900 by 2021 dropping to 3,312 which was attributed to the international travel band from the impact of COVID-19. By 2023 international migration had the largest increase in the past ten years at 13,707.

Hillsborough County Migration Trend





States Residents Moved From to Live in Hillsborough County, FL

Top 10 states residents moved from to live in Hillsborough County:

New York	4,473
Georgia	3,026
Virginia	2,874
Texas	2,818
New Jersey	2,445
Pennsylvania	2.295
North Carolina	2,159
Illinois	2,094
California	1,848
	Georgia Virginia Texas New Jersey Pennsylvania North Carolina Illinois

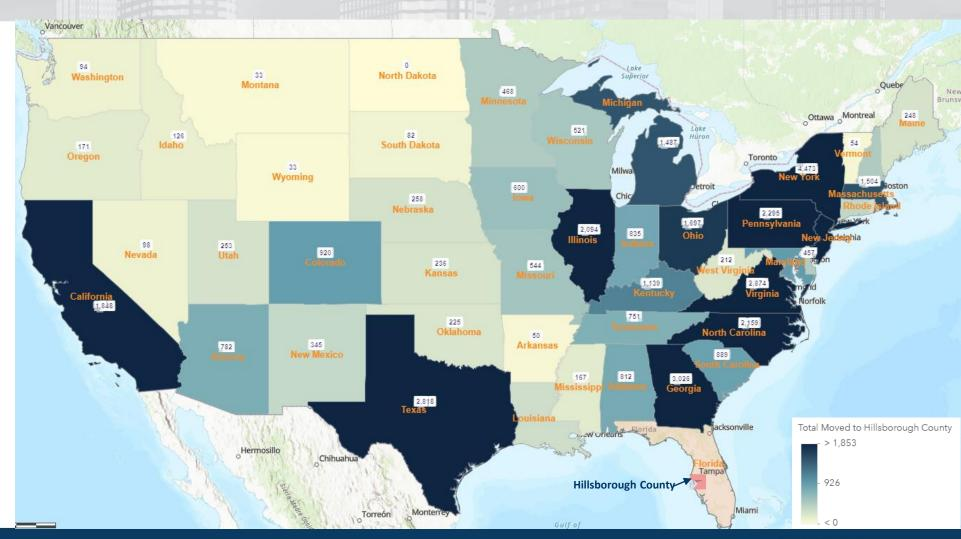
Some reasons why people are moving:

1,697

- ✓ New job opportunities
- ✓ Increased work flexibility
- ✓ Lifestyle

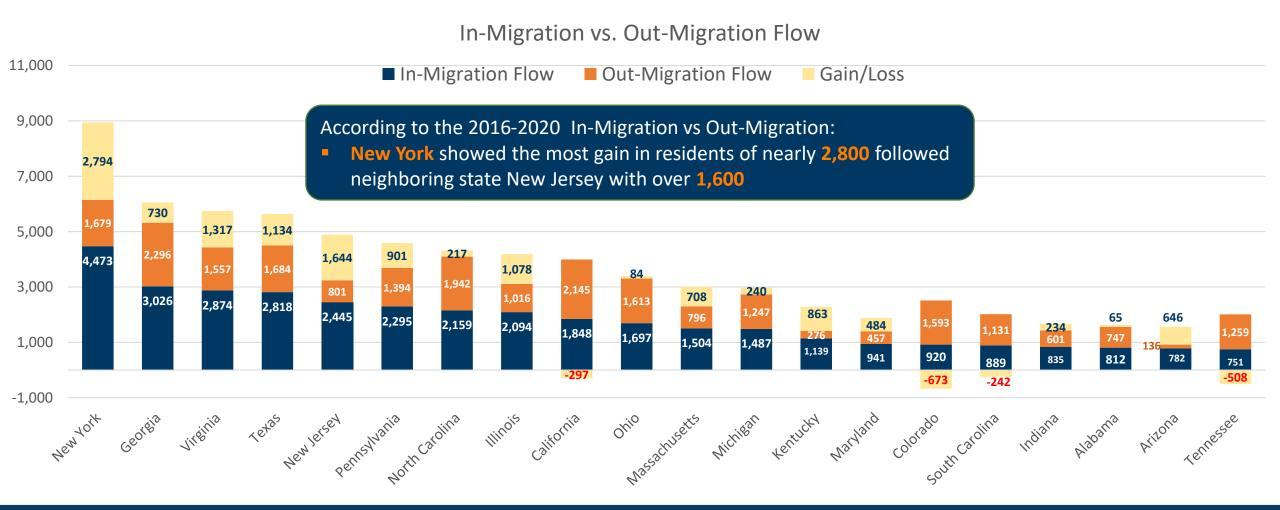
Ohio

✓ Closer to family





Top 20 States Residents Moved To Hillsborough County versus Total Residents Moved Out



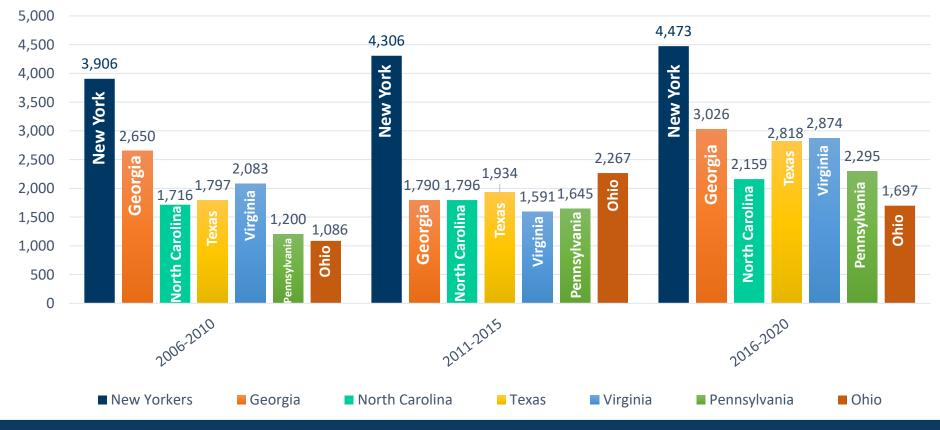


New Yorkers Have Flocked to Hillsborough County for a Decade

- Anyone who has lived in the Tampa/Hillsborough County area for a number of years has already guessed where the majority of people are coming from.
- According to the <u>2021 United Van</u> <u>Lines annual national movers study</u> these are the top ten states people are fleeing:
 - California
 - New York
 - Illinois
 - Pennsylvania
 - Massachusetts
 - Washington
 - Colorado
 - Indiana
 - Michigan
 - Wisconsin

States in bold are the same states moving here

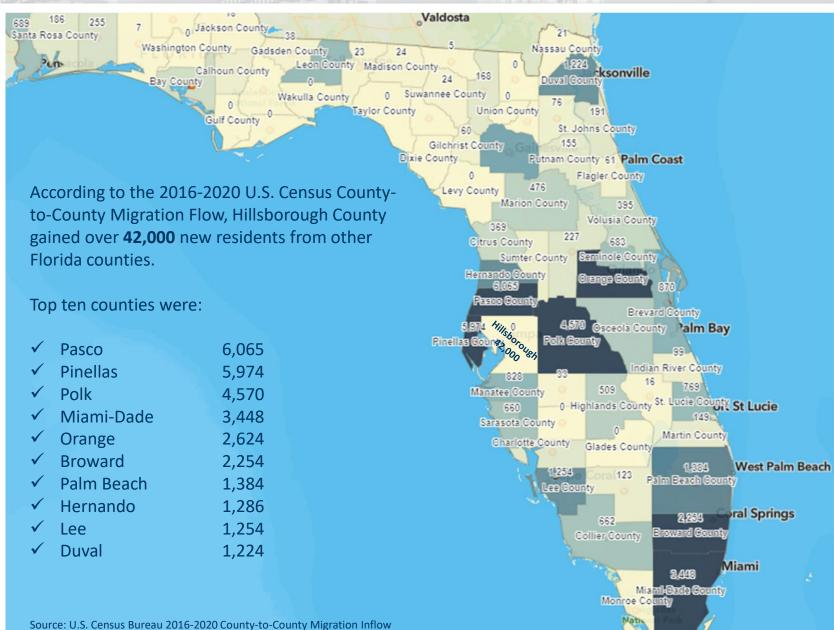
New York has been the #1 state residents moved from to live in Hillsborough County

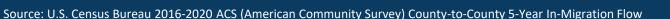




Top Florida Counties Residents Moved From To Hillsborough County







Prepared by Tampa Bay EDC Research Department February 2023

Prepared by Tampa Bay EDC Research Department February 2023

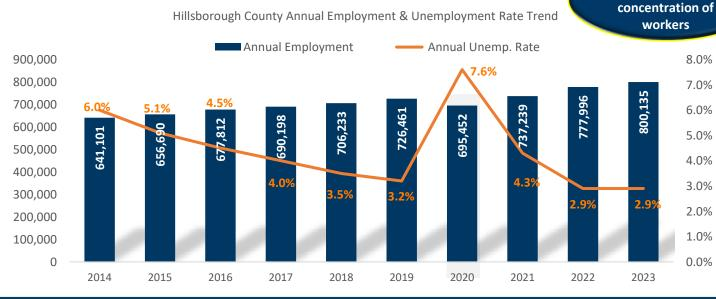


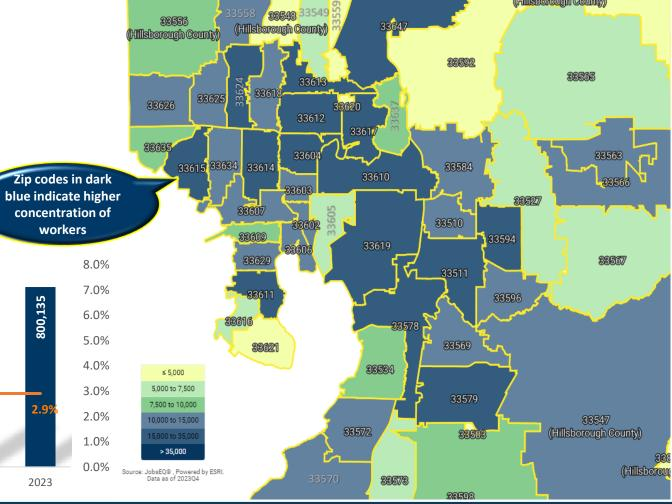


Concentration of Workers in Hillsborough County Zip Codes

- There are over 800,100 people employed in Hillsborough County which accounts for 49% of the total employment in the four-county Tampa MSA.
- The labor force participation rate (based on population age 16 years and over) is 65.6% - higher than the national average at 63.0%

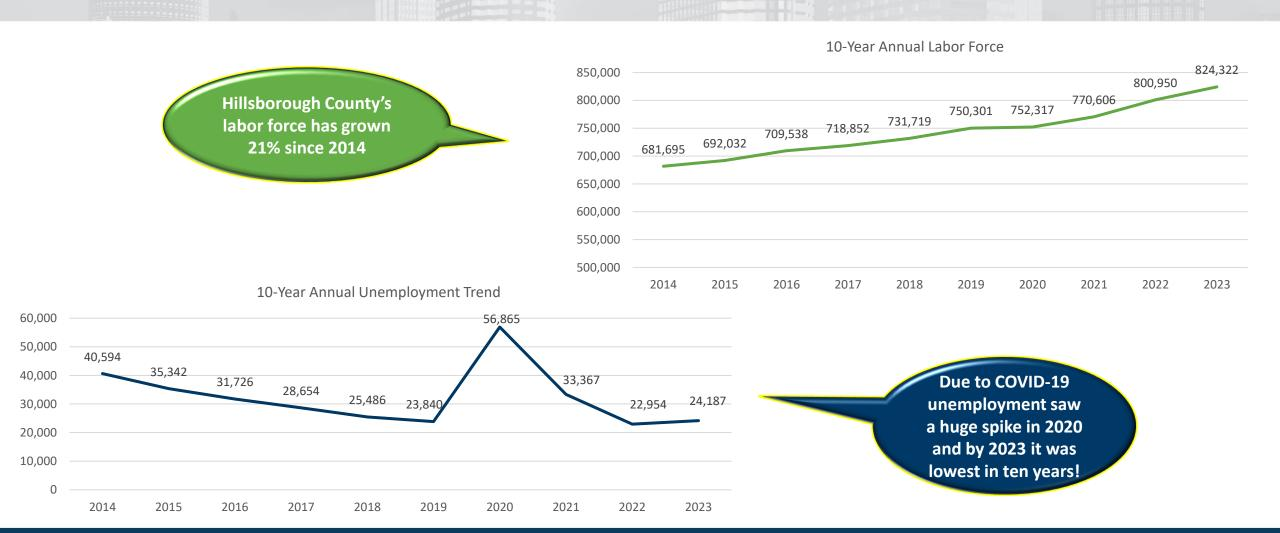
• In the past ten years employment increased 25% for a gain of nearly 160,000 people in the workforce.







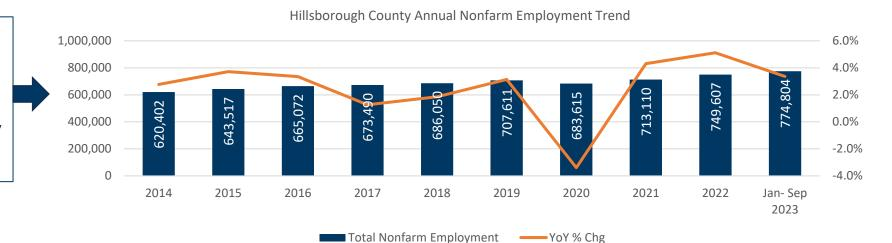
Hillsborough County Workforce Trends



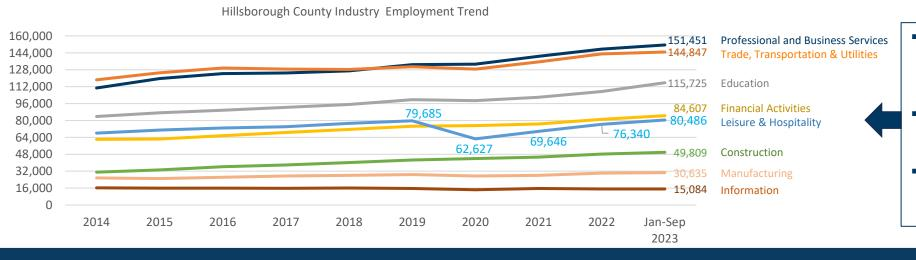


Hillsborough County Total Nonfarm **Employment Trend**

- Nonfarm employment peaked to over 707,600 in 2019. The following year Covid-19 hit the area and employment declined -3.4% for a loss of nearly -24,000 people without jobs.
- After the 2020 recession, nonfarm employment quickly bounced back the following year for a full recovery adding 29,500 jobs back into the job market.



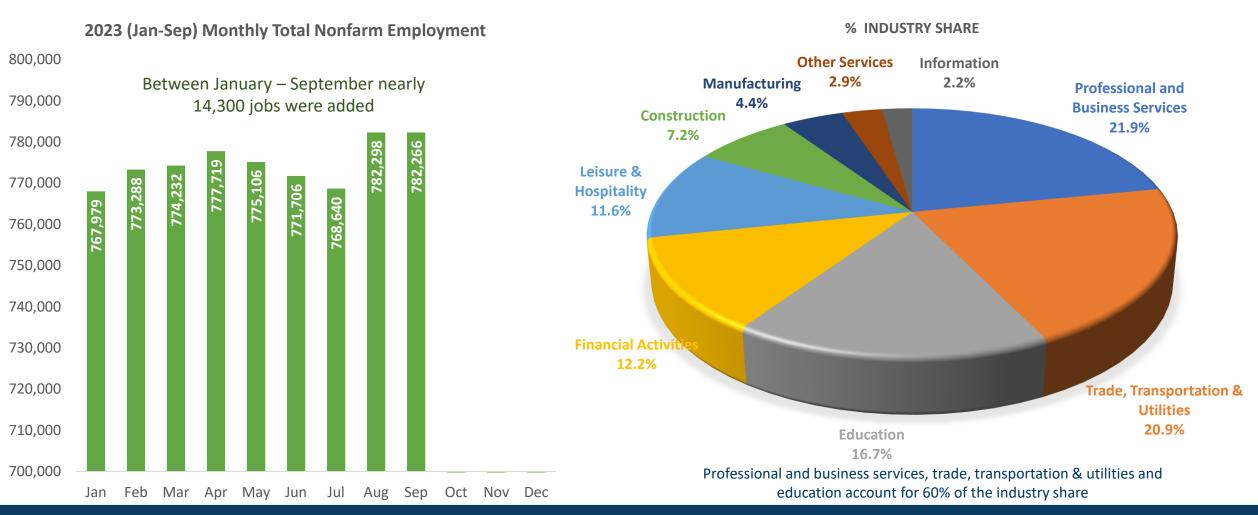
—YoY % Chg



- As of 2023, employment in the professional and business services is the leading industry with over 151,400 jobs and grew 37% since 2014
- In the past ten years construction saw the most growth of 60% adding nearly 19,000 jobs.
- In 2020 leisure and hospitality experienced the bulk of the job loss of -17,100 due to the travel ban that went into effect during Covid-19.



Hillsborough County Industry Employment Share

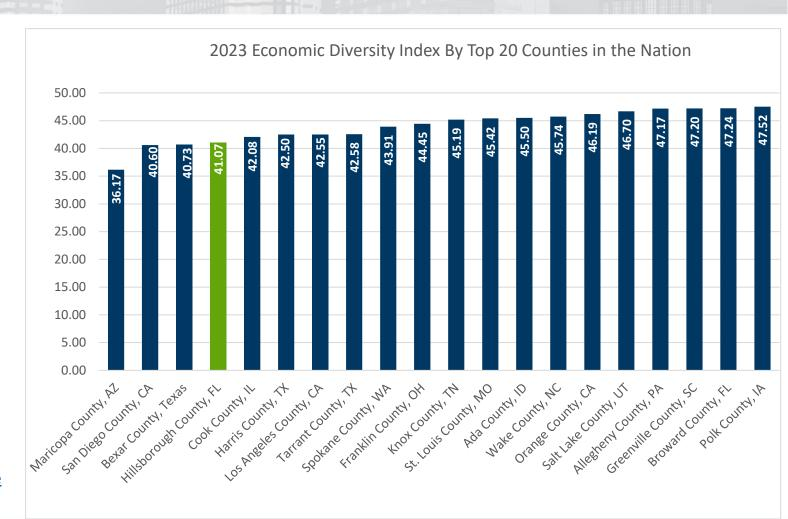




2023 Economic Diversity Index By County Hillsborough County Ranks 4th in the Nation

- In 2023 Hillsborough County continues to rank #1 in the state of Florida and is 4th in the nation with an index of 41.07 behind Bexar County in Texas.
- Maricopa County in Arizona ranked #1 with an index of 36.17.
- Ranking/index of other Tampa MSA counties:
 - Pinellas 33rd /49.82
 - Pasco 181st /62.11
 - Hernando 287th /68.42

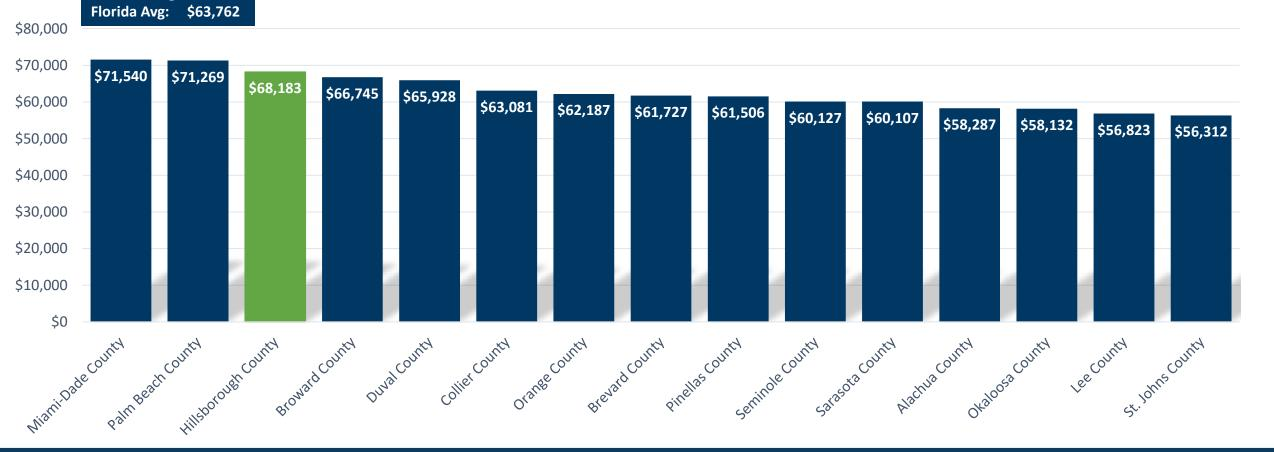
To see where Hillsborough County, FL ranked in previous years click here





Top 15 Florida Counties Annual Average Wages

2022 Average Annual Wages Among Top 15 Florida Counties



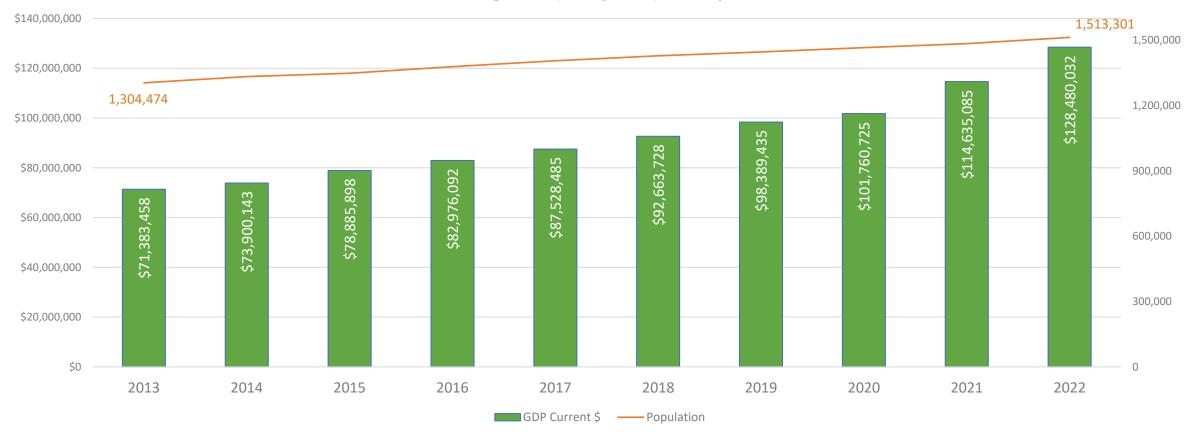


National Avg: \$69,985

Hillsborough County GDP Total Industry Trend

Between 2013 and 2022 Hillsborough County's total industry Gross Regional Product grew 80% and population grew 16%

Hillsborough GDP (Unadjusted) and Population





Single-Family Home Average Prices Are Climbing

- Between 2014 and 2018 average home prices increased \$100,000 with the largest increase of 20% between 2014 and 2015.
- After 2015 single-family home prices started to smooth out indicating yearly average increases of \$17,500 with the lowest year-over-year increase in 2019 at 2.9%.
- Starting in 2020 average home prices soared to double-digit year-over-year percentage increases and the highest was in 2021 of 21.3%.
- By 2023 average home prices were at an all time high of \$539,694.



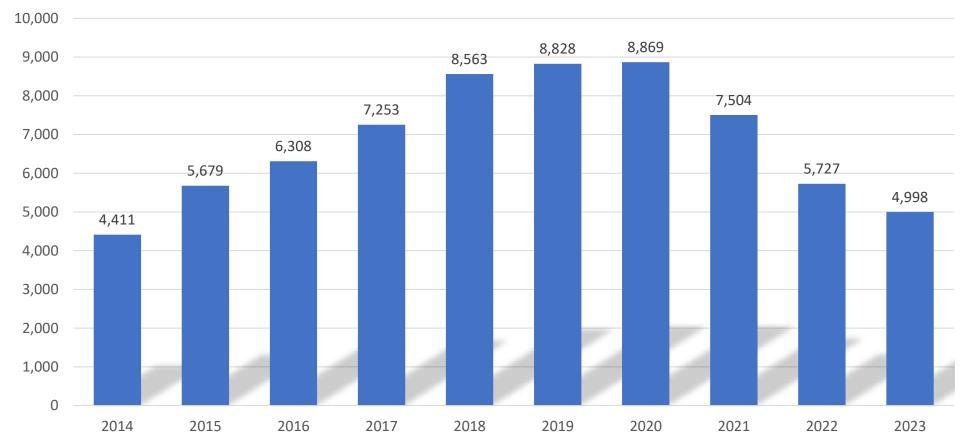




Single-Family Housing Permits Are Slowing down

Hillsborough County Single Family Permits

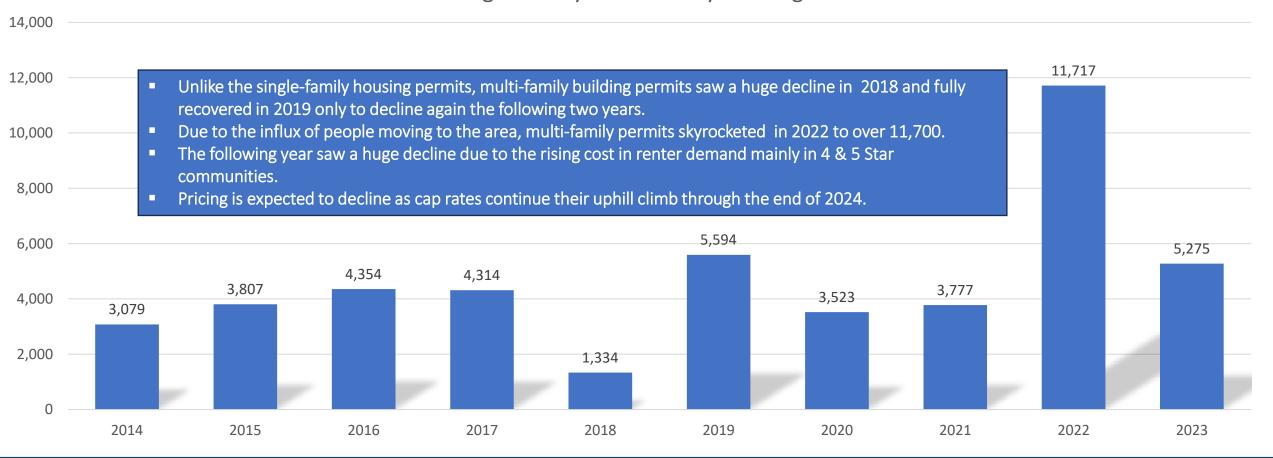
- Single-family housing permits peaked in 2020 to a high of 8,869 just as Covid-19 hit the area.
- By 2021 permits started declining and fell to a ten year low in 2023 due the rising cost of mortgage rates, property taxes, and the uptick in home insurance prices.






Multi-Family Building Permits Dropped in 2023

Hillsborough County Multi-Family Building Permits





Port Tampa Bay, Tampa International Airport and MacDill Air Force Base



Port Tampa Bay Stats:

- More than 60 percent of cruise departures from the Port of Tampa are from Florida, creating over 150,000 jobs and revenue over \$8 billion.
- Port Tampa Bay recently announced a lease agreement with Maryland company, Tradepoint Atlantic to build a new \$50 million distribution facility to be located on Hooker's Point which will include additional cranes, more storage, and an onsite cold storehouse. The new facility will help import and export goods in higher number and greater efficiency. See more here.
- The National Maritime Law Enforcement Academy (NMLEA) announced that Port Tampa Bay became the first port in the country to become Accredited through the NMLEA's Maritime Security Accreditation and Digitization Program (MARSEC ADaPt).



Credit: TIA website

Tampa International Airport Stats:

- TIA has four airsides and 58 gates.
- 21,231,980 annual passengers = 58,169 daily average (projected for FY22).
- March is the highest traffic month (2.2 million passengers) versus September is the lowest traffic month (1.3 million passengers).
- Approximately 23,000 parking spaces.
- With 66 shops and restaurants.
- Fourth best airport in the U.S. source: Travel and Leisure
- Most Hygienic Airports 2022 source: Airports Council International ASQ Survey



Credit: 2022 Florida Defense EIS Summary Book

MacDill Air Force Base Stats:

- ★ MacDill Air Force Base's host command is the 6th Air Mobility Wing; the primary mission is airlift and aerial refueling. MacDill hosts U.S. Central Command and U.S. Special Operations Command...
- defined unified commands in the DoD. It is responsible for U.S. Security interests in 20 nations in Northeast Africa as well as Southwest and Central Asia. U.S. Special Operations Command's primary mission is to disrupt, defeat and destroy terrorist networks that threaten U.S. citizens and interests worldwide.



Hillsborough County's Top-Rated Education Institutions



Credit: USF website

University of South Florida is the fastest-rising university in America, according to U.S. News and World Report's (U.S. News) 2021 Best Colleges rankings. Serving more than 50,000 students at it's three regional campuses in Tampa, St. Petersburg and Sarasota-Manatee. The university offers undergraduate majors and degree programs in fields ranging from cybersecurity to marketing and international business to medicine.

USF graduate programs is ranked among the best universities by *U.S. News and World Report in 2022* in the top 50 include:

- #2 in Industrial and Organizational Psychology
- #18 in Criminology
- #48 in Medical Research



Credit: UT website

The <u>University of Tampa</u>, a private, four-year institution with more than 200 academic programs. As of the fall 2022 semester, the UT campus had more than 10,500 students enrolled, representing all 50 states and most of the world's countries. Areas of study include international business, finance, communication and nursing. In 2022:

- UT ranks in the top tier of the category Regional Universities (South) and was included as a most innovative college by U.S. News & World Report.
- The University of Tampa ranked in the Wall Street Journal / Times Higher Education (WSJ/THE) College Ranking for the most highly scored in the area of environment, which includes faculty diversity, international students, student diversity and student inclusion.



Southshore Campus |

Ybor City Campus |





Brandon Campus I

Dale Mahry Campus

Plant City Campus |

Credit: HCC website

Hillsborough Community College is one of the nation's leading two-year institutions developing programs to most immediately respond to local workforce gaps. HCC operates five campuses near major employment centers throughout the county serving more than 42,000 students each year. Offers more than 200 academic options.

- 2nd largest higher-education institution in Hillsborough County by enrollment
- 4th largest public community college in Florida in lowerdivision FTE enrollment
- 4th largest public community college in Florida in annual unduplicated headcount



Here are Some Hillsborough County Major Employers with 2,500+ Employees









































